

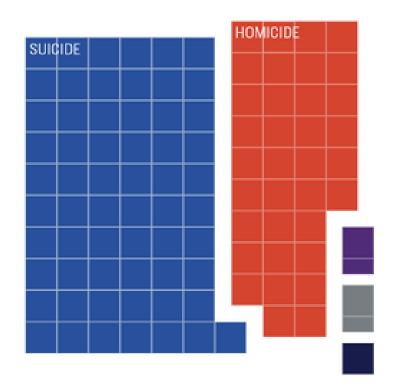


Firearm Deaths and Injuries among Youth in North Carolina

Scott K. Proescholdbell, MPH

North Carolina Division of Public Health Chronic Disease and Injury Section Injury and Violence Prevention Branch

Firearm-related Violence in US & NC



EACH YEAR 36,383 AMERICANS DIE FROM GUN VIOLENCE

- GUN SUICIDES: 22,274 (61%)
- GUN HOMICIDES: 12,830 (35%)
- LAW ENFORCEMENT SHOOTINGS: 496 (1.4%)
- UNINTENTIONAL SHOOTINGS: 487 (1.3%)
- UNDETERMINED: 295 (0.8%)

NC Firearm-related deaths, 2018*

NC all ages= 1,345 NC ages 0-17= 61

North Carolina Injury & Violence PREVENTION Branch

* 2018 data are provisional Analysis by Injury Epidemiology and Surveillance Unit (as of Dec 2019)

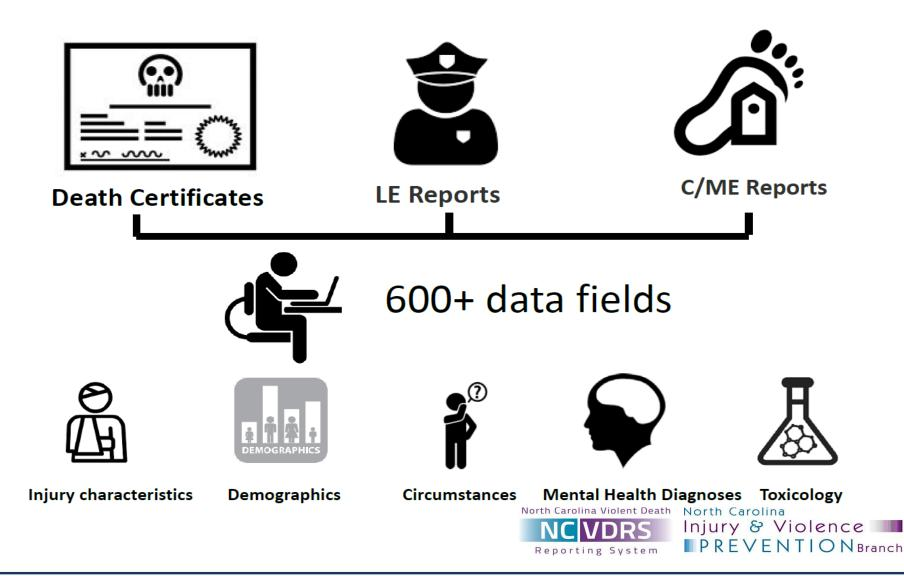
North Carolina Violent Death Reporting System (NC-VDRS)



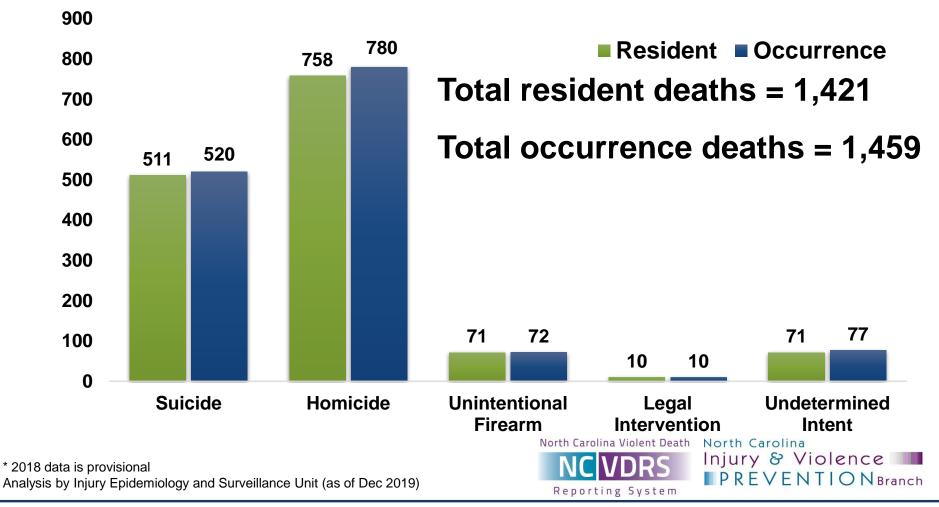
Data and Surveillance

- Since 2004, abstract approximately 2,000 violent deaths per year (homicides, suicides, firearm deaths)
- Data Sources and Collaborators
 - Death certificate data- State Center for Health Statistics
 - -NC Office of the Chief Medical Examiner (OCME)
 - -NC-IBRS (SBI)
 - Decentralized law enforcement
 - More than 650 law enforcement agencies in NC
 - •~250 in a given year experience violent death
- Data can differ slightly due to case definition, data closeout dates, and other factors

North Carolina Violent Death Reporting System



Deaths by Manner/Intent: Resident and Occurrence Deaths North Carolina Violent Death Reporting System, age <u>0-17</u>, 2004-2018*

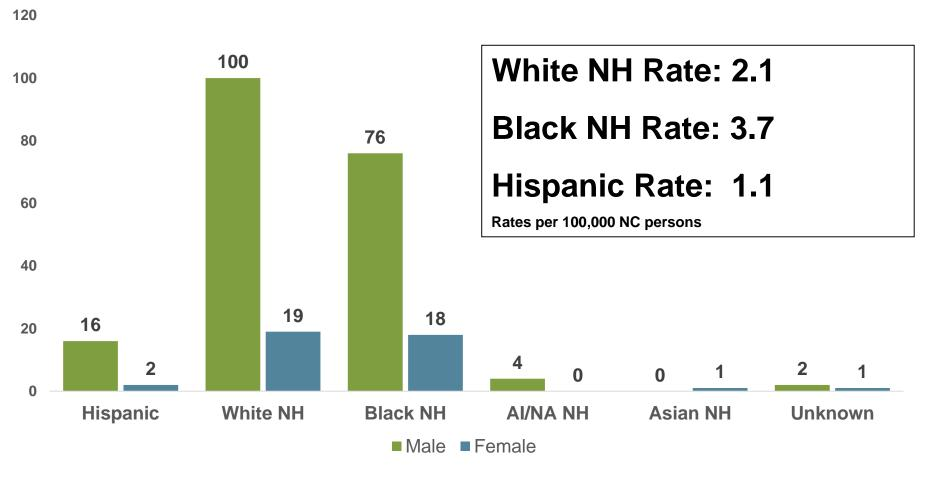


Firearm Deaths in North Carolina: 2014-2018*

NC all ages= 6,477 NC ages 0-17= 239



Firearm Death Counts/Rates by Race ages 0-17: NC-VDRS, 2014-2018*

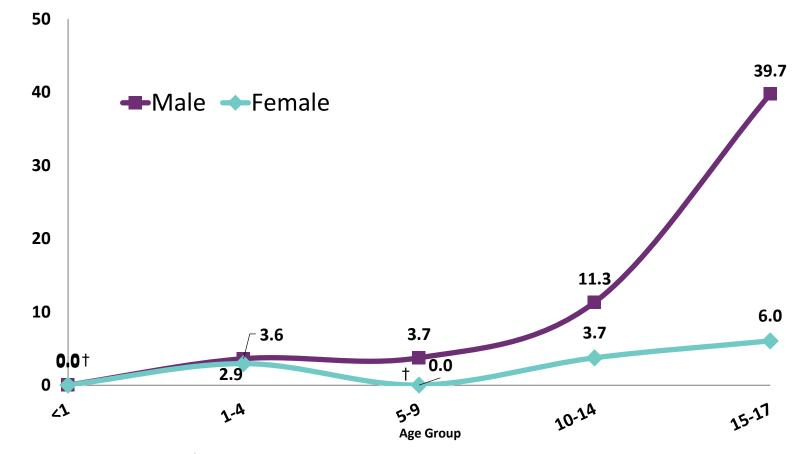


Technical Note: 239 violent deaths caused by firearms among 0-17: 2014 -2018- using May 2019 datafile 2018 data are provisional Data Source: North Carolina Violent Death Reporting System, 2017; Analysis conducted by Injury Epidemiology and Surveillance Unit



NC Division of Public Health | Injury and Violence Prevention Branch | Public Health Leaders Conference | January 23rd, 2020

Firearm Death Rates by Sex and Age (0-17): NC-VDRS, 2014-2018*

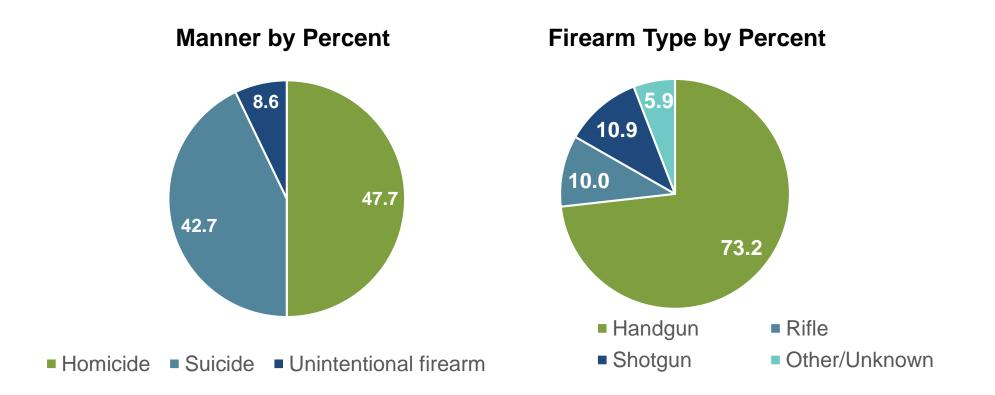


* Rate per 100,000 NC population; † <5 deaths; rate suppressed

Technical Note: 239 violent deaths caused by firearms among 0-17: 2014 -2018- using May 2019 datafile 2018 data are provisional Data Source: North Carolina Violent Death Reporting System, 2017; Analysis conducted by Injury Epidemiology and Surveillance Unit



Firearm-Related Deaths by Manner and Firearm Type, <u>ages 0-17</u>: NC-VDRS, 2014-2018*



Technical Note: 239 violent deaths caused by firearms for ages 0-17: 2014-2018- using Dec 2019 datafile *2018 data are provisional **Data Source:** North Carolina Violent Death Reporting System, 2017 ; Analysis conducted by Injury Epidemiology and Surveillance Unit



Circumstances

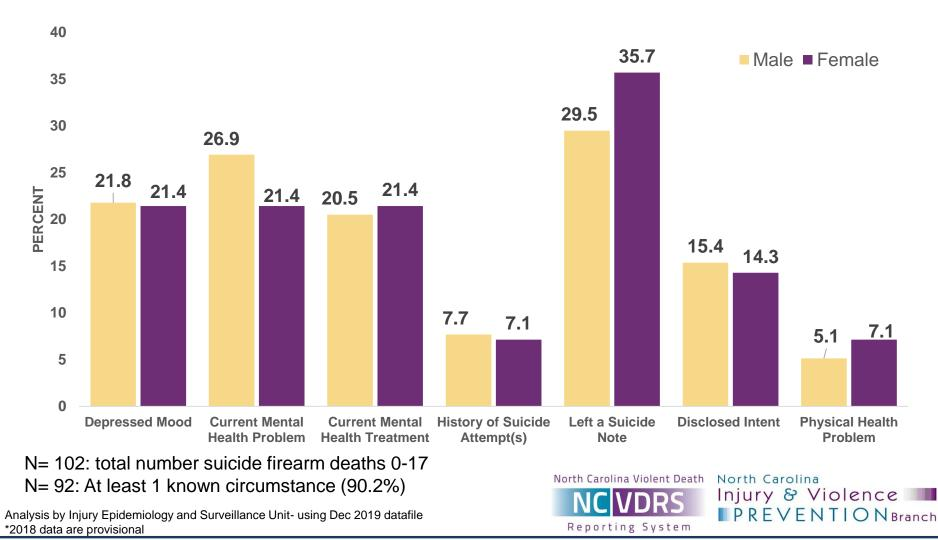
Firearm-related Suicide Circumstances

North Carolina Violent Death North Carolina

Injury & Violence

Reporting System

Firearm Suicides: Percent of Circumstances: NC-VDRS <u>ages 0-17</u>, 2014-2018*



NC Division of Public Health | Injury and Violence Prevention Branch | Public Health Leaders Conference | January 23rd, 2020

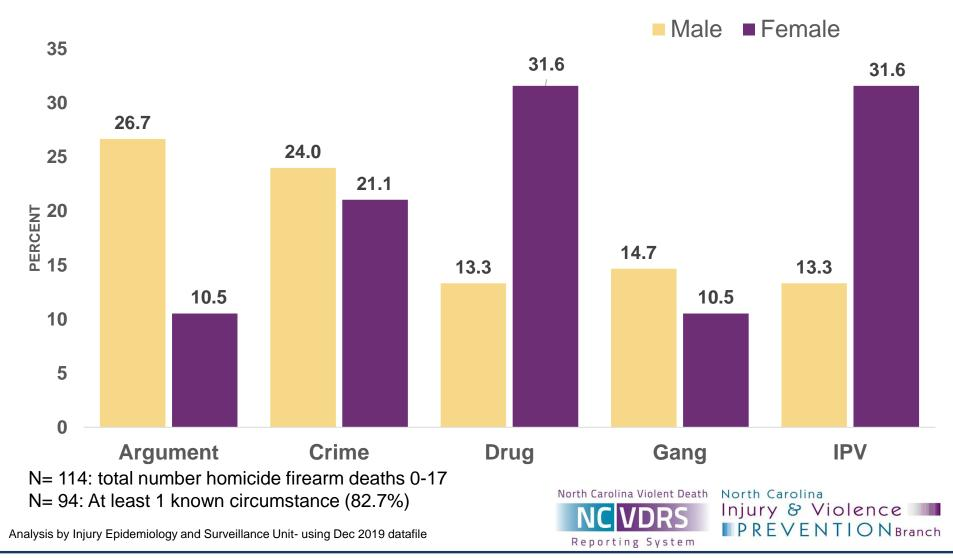
Firearm-related Homicide Circumstances

North Carolina Violent Death North Carolina

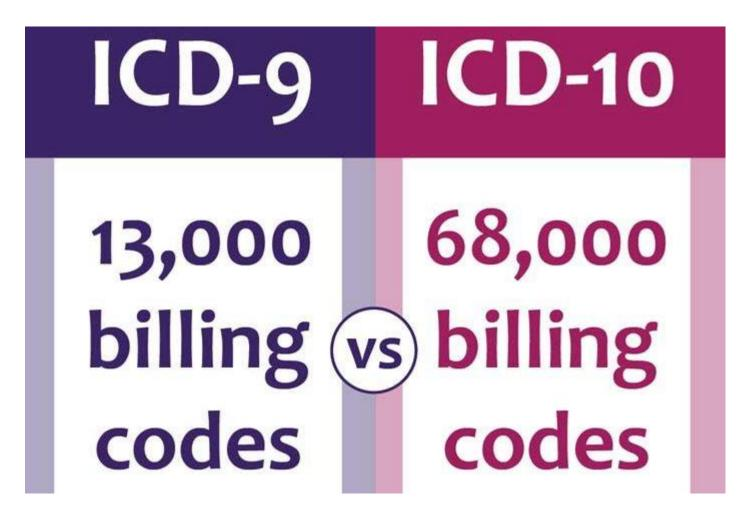
Injury & Violence

NCVDRS Reporting System

Firearm-related Homicide: Percent of Circumstances for <u>ages 0-17</u>: NC-VDRS, 2016-2017



Firearm-Related ED Visits



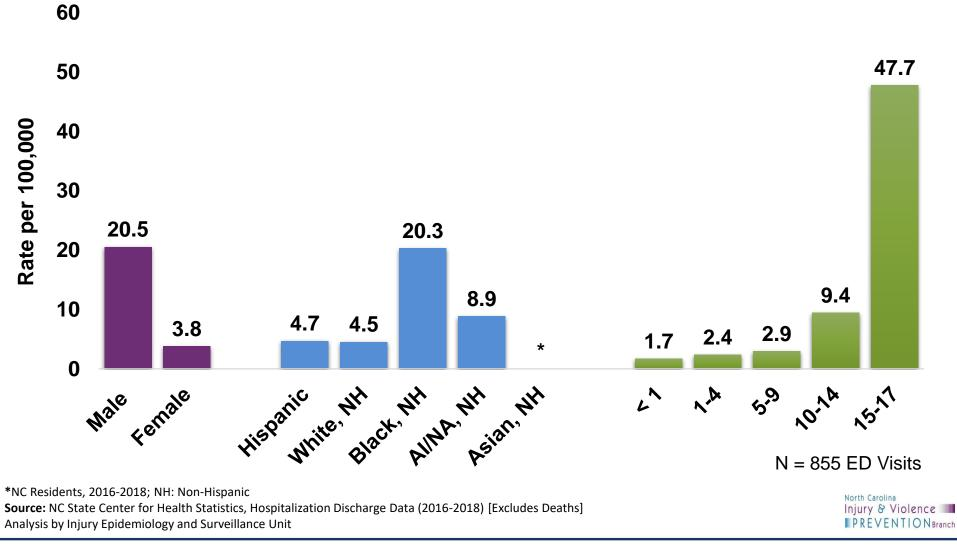
Quick Note: ICD-10-CM Transition

- The International Classification of Diseases, 10th revision, Clinical Modification replaced ICD-9-CM in 2015
 - Affects Hospital Discharge (HD), Emergency Department (ED), and outpatient diagnosis coding
- ICD-10-CM captures more detail than ICD-9-CM
 - Contains almost 5 times as many codes
 - Number of relevant injury codes jumped from 2,600 (ICD-9-CM) to 43,000
 - ICD-10-CM data is not comparable to ICD-9-CM data
- Case definitions and external cause of injury categories are still being evaluated and are subject to change
- Current nonfatal firearm-related injury case definition includes any mention of the following codes:

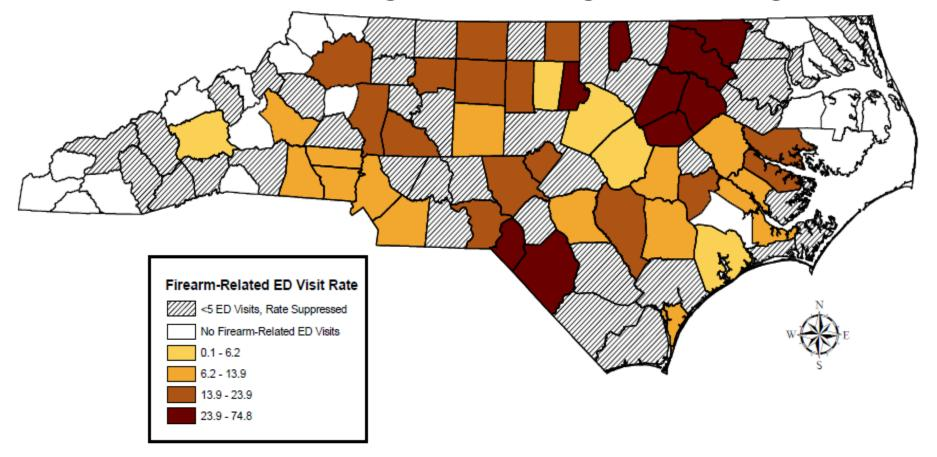
W32.0, W33.0, W34.00, W.34.09	Accidental Discharge of Firearm
X72, X73, X74.8, X74.9	Intentional Self-Harm by Firearm
X93, X94, X95.8, X95.9	Assault by Firearm
Y38.4	Terrorism Involving Firearms
Y22, Y23, Y24.8, Y24.9	Firearm Discharge of Undetermined Intent
Y35.0	Legal Intervention Involving Firearm Discharge

*With a 7th character of A or missing (Initial encounter/active treatment)

Firearm-Related ED Visit (0-17) Rates, 2016-2018



Firearm-Related ED Visits Among NC Residents Ages 17 and Younger, 2016-2018



N = 855 ED Visits

*NC Residents, 2016-2018; Source: NC State Center for Health Statistics, Hospitalization Discharge Data (2016-2018) [Excludes Deaths] Analysis by Injury Epidemiology and Surveillance Unit

Firearm-Related Hospitalization (0-17) Charges, 2016-2018

•\$96,239 average charge

•\$3,477 minimum charge

•\$1,479,954 maximum charge

N = 275 Hospitalizations

*NC Residents, 2016-2018 Source: NC State Center for Health Statistics, Hospitalization Discharge Data (2016-2018) [Excludes Deaths] Analysis by Injury Epidemiology and Surveillance Unit

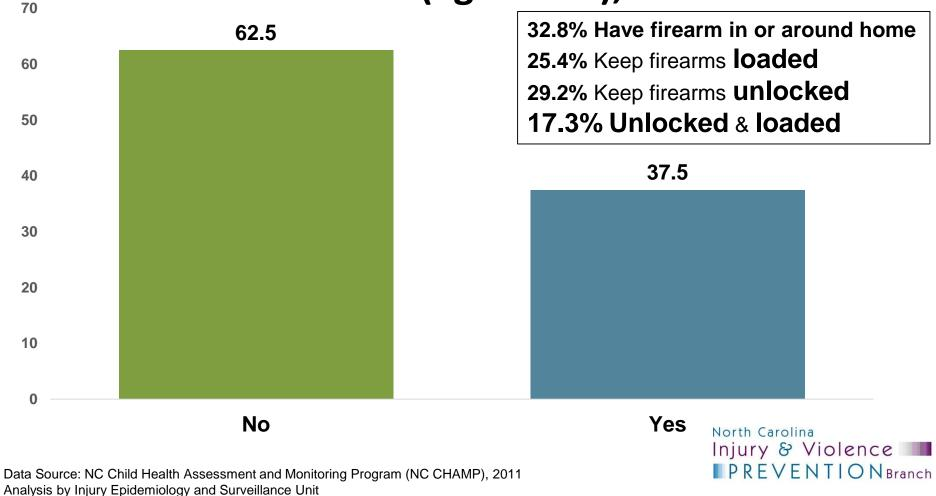
Prevention

4.6 MILLION CHILDREN LIVE IN HOMES WHERE GUNS ARE UNLOCKED AND LOADED



North Carolina Injury & Violence PREVENTION Branch

Percent of NC Parents Firearm Practices (Do you use a gun or chamber lock?) NC CHAMP (ages 0-17), 2011



Scott Proescholdbell



Injury Epidemiologist, Injury and Violence Prevention Branch Scott.Proescholdbell@dhhs.nc.gov

Dana Dandeneau

Injury Epidemiology Fellow, Injury and Violence Prevention Branch Dana.Dandeneau@dhhs.nc.gov

Tammy Norwood

Program Manager, NC-VDRS, Injury and Violence Prevention Branch

Tammy.Norwood@dhhs.nc.gov